Island hood Flat'line 100cm

7650/15 Stainless steel

EAN	5414425076505
Engery label	
Energy efficiency class (EEIhood)	В
Annual energy consumption (kWh/year) (AEChood)	95,9
Fluid Dynamic Efficiency class (FDEhood)	В
Lighting efficiency class (LEhood)	А
Grease filtering efficiency class (GFEhood)	C
General information	-
Motor integrated	•
Without motor, use remote motor inside, outdoor wall motor	
of flat roof motor	-
Kind of light	led (4x2W)
Dimmable light	•
With sound absorber	•
Recirculation	optional (Monoblock)
Dimensions (mm) (more detailed info can be found on	
the website)	
Dimensions (WxD)	1000 x 700
Height cookerhood (Hmin - Hmax)(mm)	563 - 730
Height with recirculation (Hmin-Hmax)(mm)	679 - 860
Hmax extended chimney: Option a / Option b (mm)	
(optional)	1040 / 1350
Hmax extended chimney recirculation: Option a / Option b	
(mm)(optional)	1170 / 1480
Advice mounting height with electrical and ceramic hobs	
(Hmin-Hmax)(mm)	600 - 850
Advice mounting height with gas and induction hobs (Hmin-	
Hmax)(mm)	650 - 850
Diameter outlet (mm)	150
Functions	
Operation	touch buttons
Number of speed	3 + power
Powerspeed automatically to lower speed (minutes)	6
Delayed self switching off (minutes)	10
InTouch function for induction hob	optional
Auto-Stop	•
Light indicator for grease filter cleaning	•
Light indicator for recirculation filter cleaning/ substitution	•
Airflow and noise level	
Maximum flow (m3/h)	1080
Airflow (m3/h)(according to EN 61591)	
- Speed 1	343
- Speed 2	432
- Speed 3	602
- Powerspeed / speed 4	915
Preasure (Pa) on the highest speed (according to EN	
61591)	420
Noise Level (dB(A) re 1 pW/ dB(A) re 20µPa) (according to	
EN 60704-2-13)	
- Speed 1	47 / 32
- Speed 2	50 / 35
- Speed 3	57 / 41
- Powerspeed / speed 4	64 / 50
Technical specifications	
Number of grease filters	1
Total power (W)	297
The power consumption in off-mode in Watt (P0)	-
The power consumption in stand-by-mode in Watt (Ps)	0,22
Position exhaust	top
Weight cookerhood / motorunit (kg)	38

N O V Y[.]

Island hood Flat'line 100cm

7650/15 Stainless steel

Accessories

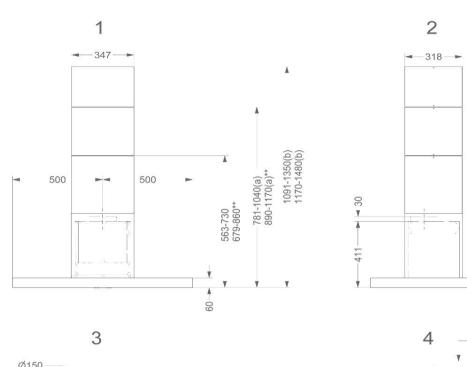
Remote motor for inside use	-
Remote motor for outside on the wall	-
Flat roof motor	-
Chimney extension: Option a	7640100
Chimney extension: Option b	7640101
Recirculation kit	7640400
Kit for remote control (InTouch)	990026
Extended cable for seperated motor (5m)	-
Cabels extension Zen (4x3,5m)	-
Kit 4 x LED colour (natural white) 4000 K	906307

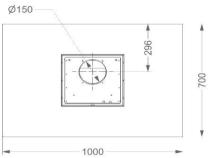
N O V Y[.]

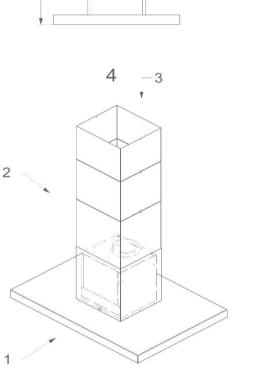
N O V Y[.]

Island hood Flat'line 100cm

7650/15 Stainless steel







N O V Y[.]

Island hood Flat'line 100cm

7650/15 Stainless steel

